# Police

## *Mission Statement*

The Phoenix Police Department is committed to providing the citizens of Phoenix with quality and professional law enforcement services. Our vision is to make Phoenix the safest major city in the nation.

## *Key Services*

To provide efficient emergency response to calls for service, as first responders. To provide quality criminal investigations, expand crime suppression efforts, and address traffic safety issues. To provide enhanced crime prevention and neighborhood security.

## Violent Crime Rate

**Target: 594 per 100,000** | **YTD Actual * : 0**

**Goal:**
To reduce the violent crime rate and enhance community safety

**Target:**
Less than 594 violent crimes per 100,000 persons

**Significance:**
The target measures change in the overall rate of violent crime based on Uniform Crime Reporting (UCR) standards compared to the average of the past 3 fiscal years, accounting for growth in the population.

* NOTE: Graph reflects most current data at time of report.

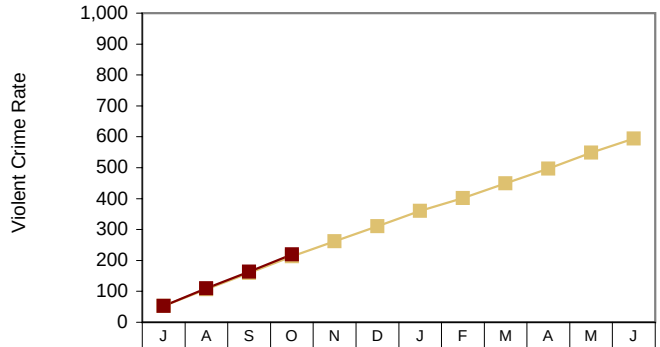


| | J | A | S | O | N | D | J | F | M | A | M | J |
|---|---|---|---|---|---|---|---|---|---|---|---|---|
| 3 Year Avg | 53 | 107 | 160 | 213 | 262 | 311 | 360 | 401 | 449 | 497 | 548 | 594 |
| YTD FY 12/13 | 53 | 110 | 164 | 219 | | | | | | | | |

## Property Crime Rate

**Target: 4,577 per 100,000** | **YTD Actual * : 0**

**Goal:**
To reduce the property crime rate and enhance community safety

**Target:**
Less than 4,577 property crimes per 100,000 persons

**Significance:**
The target measures change in the overall rate of property crime based on Uniform Crime Reporting (UCR) standards compared to the average of the past 3 fiscal years, accounting for growth in the population.

* NOTE: Graph reflects most current data at time of report.

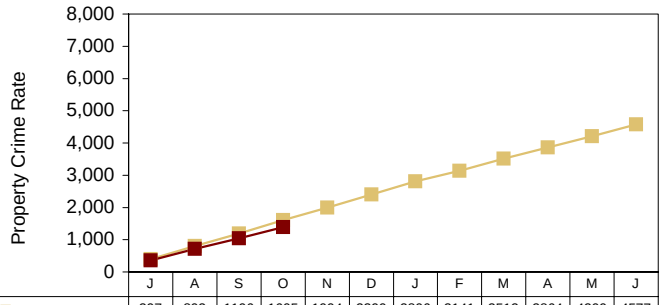


| | J | A | S | O | N | D | J | F | M | A | M | J |
|---|---|---|---|---|---|---|---|---|---|---|---|---|
| 3 Year Avg | 397 | 803 | 1196 | 1605 | 1994 | 2399 | 2806 | 3141 | 3512 | 3864 | 4209 | 4577 |
| YTD FY 12/13 | 357 | 711 | 1,042 | 1,393 | | | | | | | | |

## Arrests

**Target: 42,753 arrests** | **YTD Arrests * : 0**

**Goal:**
To increase arrests with a focus on serious/felony crimes

**Target:**
42,753 arrests

**Significance:**
The Police Department is focusing on increasing arrests, with an emphasis on serious/felony crimes, to enhance community safety.

* NOTE: Graph reflects most current data at time of report.

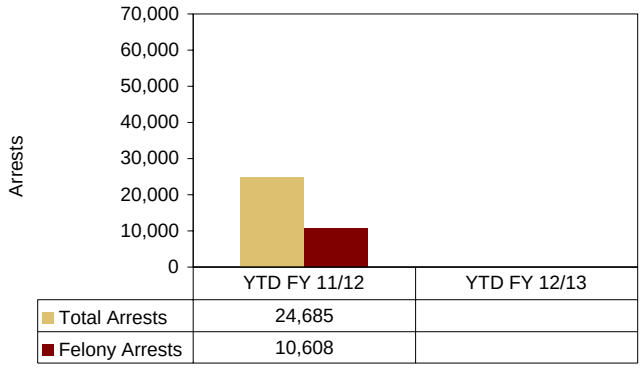


## Dispatched/Callback Calls for Service

**Target: 670,038 calls** | **YTD Calls * : 0**

**Goal:**
To respond to and address citizen calls for service

**Target:**
670,038 calls for service

**Significance:**
A core function of the Police Department is to respond to citizen calls for service to address community needs, and prevent, suppress, and solve crimes.

* NOTE: Graph reflects most current data at time of report.

## Violent Crime Clearance Rate

**Target: 33.6% cleared** | **YTD Actual * : 0.0%**

**Goal:**
To increase the violent crime clearance rate and enhance community safety

**Target:**
Higher than a 33.6% violent crime clearance rate

**Significance:**
The target measures change in the overall clearance rate based on Uniform Crime Reporting (UCR) standards compared to the average of the past 3 fiscal years.

* NOTE: Graph reflects most current data at time of report.

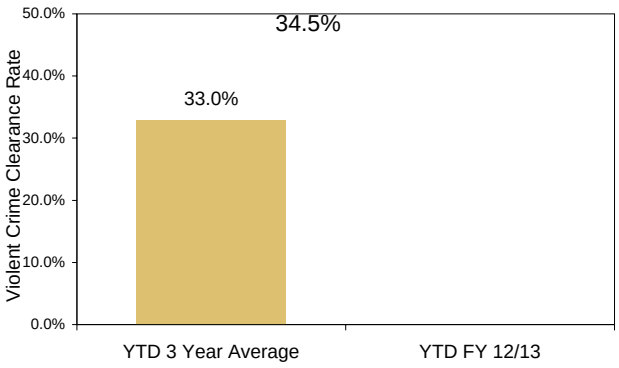

## Property Crime Clearance Rate

**Target: 14.7% cleared** | **YTD Actual * : 0.0%**

**Goal:**
To increase the property crime clearance rate and enhance community safety

**Target:**
Higher than a 14.7% property crime clearance rate

**Significance:**
The target measures change in the overall clearance rate based on Uniform Crime Reporting (UCR) standards compared to the average of the past 3 fiscal years.

* NOTE: Graph reflects most current data at time of report.

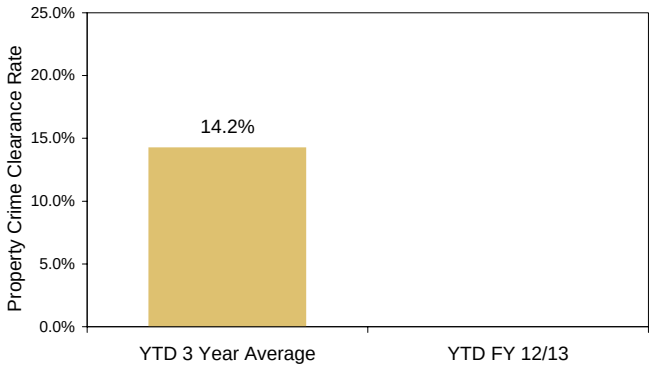


## Department Budget

**Target: 100%** | **YTD Spending: 0%**

**Goal:**
To maintain annual spending levels within the appropriated budget

**Target:**
Maintain 100% of annual spending levels
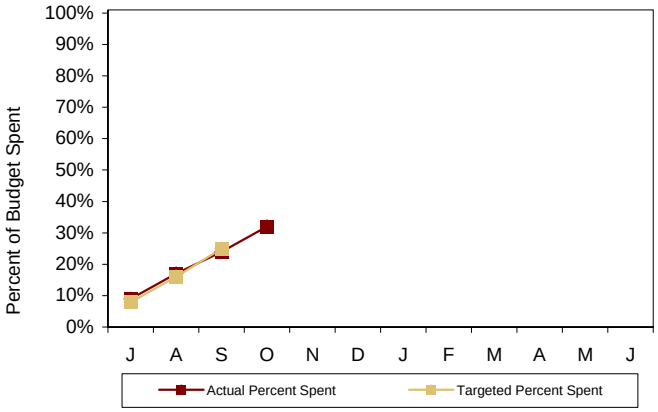
**Significance:**
Ensuring that department spending is within budget and financial resources are being used appropriately by identifying cost savings measures within the department budget.