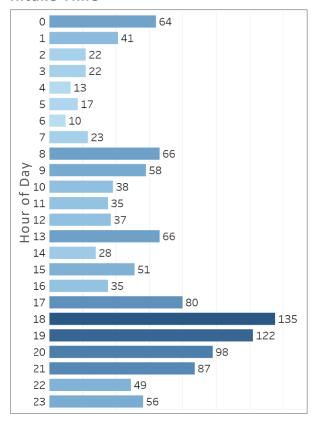
Summer Safety Weekly Recap: 5/30/24 - 6/5/24

Respite/Extended Hour Cooling Center Visitors: 5/30/24 - 6/5/24

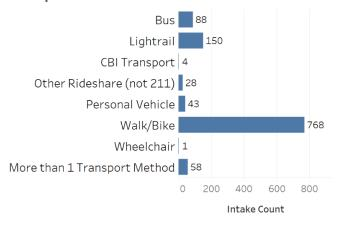
Location Count

Burton Barr - Respite	775
Senior Opportunities West - Respite	213
Cholla Library - Cooling Center	77
Harmon Library - Cooling Center	112
Yucca Library - Cooling Center	76
Grand Total	1,253

Intake Time



Transportation Method



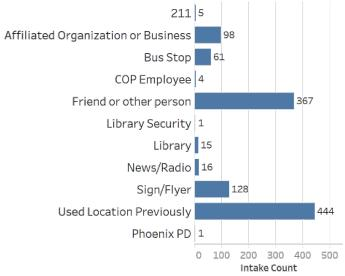
Phoenix Summer Safety Operation Totals 5/1/24 - 6/5/24:

- **231 heat related** calls for service (Source: Phoenix FD). Of those calls, only 30 were within a mile of a cooling or respite center during extended operating hours.
- 4,160 visitors in respite and extended hour cooling centers (based on intake forms received).
- Beginning on 5/22/24, Cholla Library suspended cooling hours due to a facility issue. Visitors have been able to receive hydration and, if they are interested, a bus pass to another cooling center.
- Overall, **6** and **7pm** have seen the highest number of people arriving.
- Walk/Bike (72%) has been the most popular method of getting to the cooling center.
- Word of mouth (35%) has been the most popular method of notification for locating the cooling centers followed by returning visitors who have used the location previously (28%).
- **3,354 visitors (81%)** indicated they are experiencing homelessness.
- **3,009 visitors (73%)** indicated they just want to get cool and don't need any additional services or referrals.
- 384 visitors received direct onside assistance from CBI with various shelter or homeless solutions referrals. 20 additional visitors required additional follow up for their referral, which was submitted by the Office of Emergency Management on their behalf.
- ASU Medical Students began volunteering on 6/5, they assisted 4 visitors with health/medical services.

Referrals

67 referrals were processed and received direct onsite assistance from CBI. **2 referral** self-reported that they were in need of additional follow-up from the City of Phoenix and the Office of Emergency Management initiated that referral on their behalf.

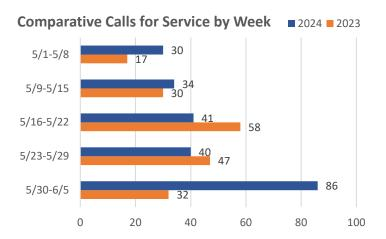
How did you hear about us?

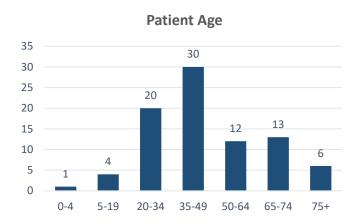




Summer Safety Weekly Recap: 5/30/24 - 6/5/24

Heat Related Calls for Service: 5/30/24 - 6/5/24






Primary Symptom

Primary Symptom	Count for Week
Weakness – General	12
Heat/Hyperthemia	11
Altered Level of Consciousness	10
Dehydration	6
Dizziness	3
Cramping	2
Other (only 1 count of complaint)	14

Patients Transported



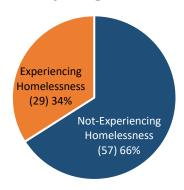
Top Transport Locations:

- [GSE] BANNER UNIV MED PHX EMER
- [CHEA] VALLEYWISE HEALTH MEDICAL CENTER
- [BP] ABRAZO CENTRAL CAMPUS
- [SJE] ST JOES HOSPITAL ER ADULT
- [JCE] HONOR JCL MED CTR EMERGENCY
- [GBE] HONOR DEER VALLEY EMER

Patient Location

Street	36
Residence	15
Parking Lot	5
Business	5
Bus Stop	4
Public Park	3
Light Rail Station	3
Factory or Commercial Business	3
Airport	3
Trail	2
CASS	2
Urgent Care	1
Jail	1
Hotel - Motel - Resort	1
Heat Relief Center	1
DPS Office	1

Heat Related Calls for Service by Living Situation



(Source https://www.maricopa.gov/1858/Heat-Surveillance)

The Maricopa County Department of Health has reported the following statistics on heat related deaths:

	2024 (4/14-6/1)	2023 (4/23-6/3)
Heat Caused Deaths	1 (1 in Phoenix)	4
Heat Contributed Deaths	3 (2 in Phoenix)	1

Definitions

HEAT CAUSED DEATHS include cases where heat exposure is listed as a direct cause of death.

HEAT CONTRIBUTED DEATHS include cases where heat exposure is listed as a contributing factor.

