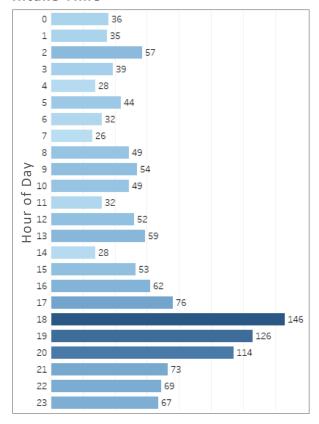
Summer Safety Weekly Recap: 6/6/24 - 6/12/24

Respite/Extended Hour Cooling Center Visitors: 6/6/24 - 6/12/24

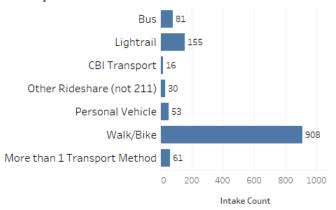
Location Count

Burton Barr - Respite	816
Senior Opportunities West - Respite	338
Cholla Library - Cooling Center	61
Harmon Library - Cooling Center	125
Yucca Library - Cooling Center	66
Grand Total	1,406

Intake Time



Transportation Method



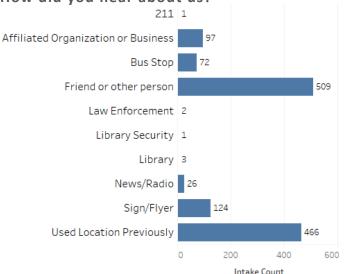
Phoenix Summer Safety Operation Totals 5/1/24 - 6/12/24:

- **376 heat related** calls for service (Source: Phoenix FD). Of those calls, only 34 were within a mile of a cooling or respite center during extended operating hours.
- **5,568 visits** in respite and extended hour cooling centers (based on intake forms received).
- Beginning on 5/22/24, Cholla Library suspended cooling hours due to a facility issue. The location reopened on Saturday morning, June 15th, for cooling center services.
- Overall, **6** and **7pm** have seen the highest number of people arriving.
- Walk/Bike (70%) has been the most popular method of getting to the cooling center.
- Word of mouth (36%) has been the most popular method of notification for locating the cooling centers followed by returning visitors who have used the location previously (30%).
- 4,616 visitors (83%) indicated they are experiencing homelessness.
- **4,194 visitors (76%)** indicated they just want to get cool and don't need any additional services or referrals.
- 450 visitors received direct onsite assistance from CBI with various shelter or homeless solutions referrals. 21 visitors required additional follow up for their referral, which was submitted by the Office of Emergency Management on their behalf.
- ASU Medical Students began volunteering on 6/5 and visit Burton Barr on Wednesdays. To date they have assisted 15 visitors with health/medical services.

Referrals

66 referrals were processed and received direct onsite assistance from CBI. **1 referral** self-reported that they were in need of additional follow-up from the City of Phoenix and the Office of Emergency Management initiated that referral on their behalf.

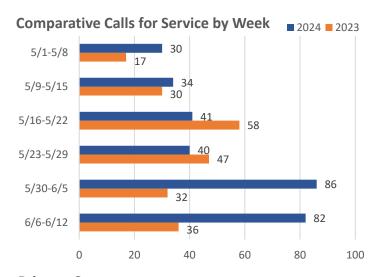
How did you hear about us?

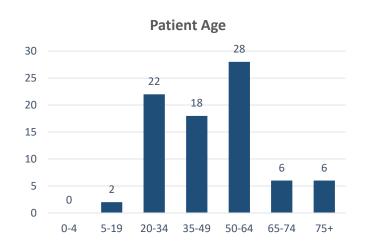




Summer Safety Weekly Recap: 6/6/24 - 6/12/24

Heat Related Calls for Service: 6/6/24 - 6/12/24






Primary Symptom

Primary Symptom	Count for Week
Heat/Hyperthemia	25
Weakness – General	8
Dizziness	6
Nausea	5
Cramping	4
Altered Mental State	4
Dehydrated	2
Other (only 1 count of complaint)	5

Patient Location

Street	33
Residence	13
Church	9
Parking Lot	7
Business	7
Factory or Commercial Business	5
Public Administration Building	3
Public Park	2
Storage Facility	1
Freeway	1
CASS	1

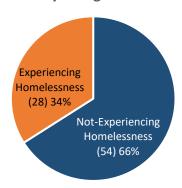
Patients Transported



Top Transport Locations:

- [SJE] ST JOES HOSPITAL ER ADULT
- [GSE] BANNER UNIV MED PHX EMER
- [JCE] HONOR JCL MED CTR EMERGENCY
- [CHEA] VALLEYWISE HEALTH MEDICAL CENTER

Heat Related Calls for Service by Living Situation



(Source https://www.maricopa.gov/1858/Heat-Surveillance)

The Maricopa County Department of Health has reported the following statistics on heat related deaths:

	2024 (4/14-6/8)	2023 (4/23-6/12)
Heat Caused Deaths	2 (1 in Phoenix)	20 (Phoenix specific not available)
Heat Contributed Deaths	3 (2 in Phoenix)	8 (Phoenix specific not available)

Definitions

HEAT CAUSED DEATHS include cases where heat exposure is listed as a direct cause of death.

HEAT CONTRIBUTED DEATHS include cases where heat exposure is listed as a contributing factor.

